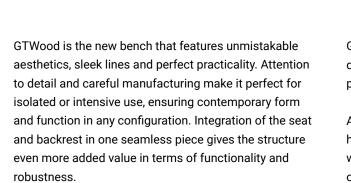
TECHNICAL DATA SHEET

GTWOOD



Design story



With its lightweight linear design, the new GTWood bench stands out for its many possible different uses: in co-working spaces and meeting areas, cafeterias, restaurants or break zones, and even in any traditional waiting area, such as post offices, banks, medical centres and hospitals, airport terminals and railway stations. GTWood combines comfort with aesthetics and, depending on the version, offers seating for up to five people without compromising on its design.

All of GTWood's structural elements are made of durable, high-quality materials that require minimal maintenance while featuring exclusive eye-pleasing design in each of its many configurations. The continuously moulded shell in multilayer wood has a minimal, almost invisible, frame and adapts to the shape of the body thanks to its ergonomics and integration of the backrest and seat in one seamless piece. Offering an excellent level of comfort, it is pleasant to the touch and at the same time guarantees resistance to heavy use.







seats upholstered in veneer, base in polished aluminium



4 seater veneer

seats upholstered in veneer, base in polished aluminium





Specifications



 Shell: The GTWood seat shell has an ergonomic shape that comfortably supports the user's body thanks to integration of the seat and backrest in one seamless piece. The contoured edge at the front of the seat shell further enhances comfort to maintain comfortable healthy posture.

The seats are modular and can be combined to form compositions of various lengths.

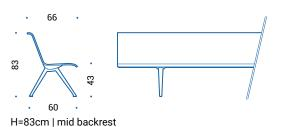
The shell is made of continuously moulded multilayer wood veneered in oak-effect wood and is available in various colours. The shell can be supplied with cushions on the seat in fabric, the customer's fabric, leather or faux leather

- 2 Base: The bases are in coated or polished die-cast aluminium.
- Feet: The feet have an interchangeable plastic or felt insert, suitable for delicate floors (wood, ceramic, marble), available on request.



Dimensions

GTWood Mid backrest



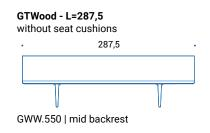


GWW.350 | mid backrest



.

GWW.450 | mid backrest







Colours and finishes

Base

Aluminium



47 | Polished



Sheel





085 | Natural oak









